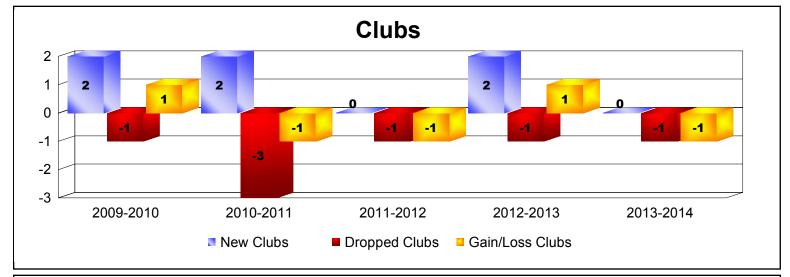
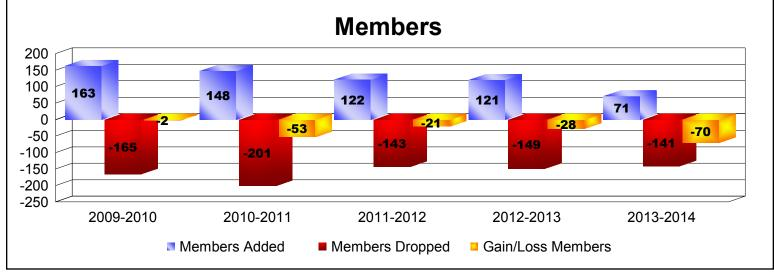
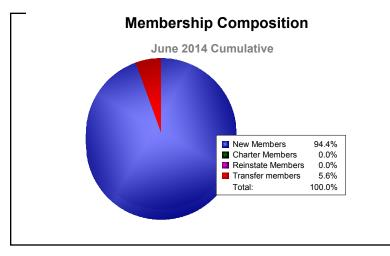
District 31 H

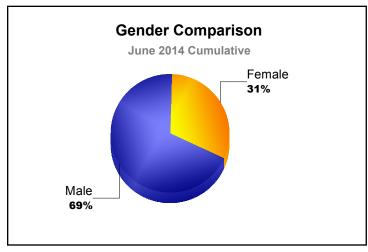
As of June 2014 Cumulative

Year	New Clubs	Dropped Clubs	Gain/ Loss Clubs	New Members	Charter Members	Reinstate Members	Transfer Members	Total Member Added	Total Members Dropped	Gain/ Loss Members
2009-2010	2	-1	1	97	60	1	5	163	-165	-2
2010-2011	2	-3	-1	99	40	2	7	148	-201	-53
2011-2012	0	-1	-1	108	0	4	10	122	-143	-21
2012-2013	2	-1	1	68	44	2	7	121	-149	-28
2013-2014	0	-1	-1	67	0	0	4	71	-141	-70
Average	1	-1	0	88	29	2	7	125	-160	-35









MBR0065 Page 1 of 1 9/2/2014 12:32:19PM